YAMAHA

FZR1000







This is the most advanced supersport engine we've ever built. It produces exhilarating standing start and roll on performance. And it features Yamaha's innovative Genesis technology. Slant block layout keeps centre of gravity low-while for smooth and instantaneous throttle response we've equipped the big FZR with downdraft carburettors, high performance 5 valve heads and our unique torque boosting

Sophisticated technology. Exhilarating performance!

Sophistication with exhilaration!

















Wheel/Tyres 130/60 ZR17 front and 170/60 ZR17 rear wide section low profile tyres give excellent traction through their large footprints, and are fitted to lightweight 3-spoke race replica alloy wheels. Seaf

FZR's comfortable stepped dual seat features a detachable cowl which gives extra support during solo riding and can be quickly removed when carrying a passenger. And for '95 we've included an extra compartment under the seat designed for secure U-lock* storage. (*U-lock available as optional Yamaha accessory)

Designed to display clear information that can bequickly and easily understood, the compact instrument panel consists of a speedometer, tachometer and water temperature gauge as well as a range of unobtrusive indicator lights that keep your informed at all times.











progressive back up.

to mid range torque.

Low frontal area fairing features special slant nose profile to achieve high aerodynamic efficiency and excellent wind protection. Distinctive fox eye headlights project strong low and high beams, and for improved airbox filling twin Fresh Air Intakes (FAI)

To resist massive braking and acceleration forces the

upside down forks feature heavy duty large diameter tubes. With 120 mm of smooth travel, this racing

specification suspension gives firm roadholding with

precise steering and cornering characteristics.

Rear suspension

Rising rate Monocross rear end carries a remote

reservoir adjustable shock offering 130 mm wheel

movement, and is operated by an extremely rigid aluminium Deltabox swinging arm specially designed to keep unsprung weight low for highly responsive

Lightweight competition standard 320 mm diameter

dual front discs are slowed by potent 6-pot calipers

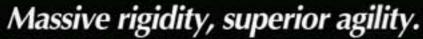
efficiency pads to give remarkable deceleration. Rear

Operated by an electronically controlled servomotor, the FZR's Exhaust Ultimate Powervalve (EXUP) constantly adjusts the exhaust's internal diameter to efficiently match engine speed. Unique to Yamaha supersport bikes, this high-tech device increases low

that provide massive frictional forces through high

end runs with a 267 mm disc for smooth and






Directly related to the design currently used on our Grand Prix race bikes, the FZR's Deltabox frame employs the slant block engine as an integral part of its structure to create immense chassis rigidity.

Lightweight Deltabox swinging arm and Monocross suspension system accurately follows surface contours-and for quick and precise steering the front end is fitted with large diameter flex resistant upside down forks.

Racing technology. For the street!





FZR1000 TECHNICAL SPECIFICATIONS

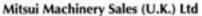
ENGINE	
Type:4-stroke, liqu	rid-cooled
DOHC 5-valve, pa	
Displacement	1,002 cc
Bore and stroke	
Compression ratio	
Max. power	
(DIN)125 PS	(91.1 kW)
	0.000 rpm
(ISO)118.8 PS	(87.3 kW)
	0.000 rpm
Max. torque10 kg-m	
	8.500 rpm
Lubrication	
CarburationBI	
IgnitionTransistoris	
Starter System	
Fuel tank capacity	
Oil tank capacity	
Transmission5 -speed, con	
Final transmissionC	

CHASSIS	
Overall lenght	2,205 mm
Overall width	
Overall height	1,170 mm
Seat height	
Wheelbase	
Min. ground clearance	135 mm
Dry weight	
Front suspension	
Rear suspension	
	(Link Suspension)
Front brakeDu	al 320 mm Ø disc
Rear brakeSing	
Front tyre	
Rear tyre	

Always wear a helmet, eye protection and protective clothing. Yamaha encourage you to ride safely and respect fellow riders and the environment. Specifications and appearance of Yamaha products shown here may vary according to requirements and conditions, and are subject to change without notice. For further details, please consult your Yamaha dealer.







Sopwith Drive The Brooklands Industrial Park Brooklands, Weybridge, Surrey KT13 OUZ Tel.: 0932-35 80 00



